

QUALICOAT Specifications 2022 Appendix A13

applicable from 1 January 2022

Author: QCT Specifications WG Pascale Bellot

Document Code: SPEC 2022 – A13

QQM Section: 7.8.2

Date Approved: 19.11.2021

Approved by: Executive Committee

Valid from: 01.01.2022

Version: 02

No. of Pages: 11



Appendix A13 – QUALICOAT 3.0

1. QCT 3.0 Testing

1.1. Sampling

Three different extruded profiles shall be selected, and test samples shall be prepared according to § 1.1.1 or § 1.1.2 of this appendix. For each sample, three test pieces shall be prepared in a testing laboratory approved for QCT 3.0, as per § 1.2.1 of this appendix.

1.1.1. Samples taken from the production before coating process (bare aluminium)

- a) The samples obtained from the extruded profiles shall be cut to the appropriate size for the corrosion cell.
- b) The surfaces of the samples shall be treated with organic solvents (acetone, ethyl alcohol, etc.) to eliminate the remains of oils, coolants, aluminium chips, etc. deposited on the surface during the cutting process.
- c) The surface chosen for performing the tests shall be flat.

1.1.2. Samples taken from the production after coating process (coated aluminium)

a-c) Same as 1.1.1

- d) The coating layer shall be removed with an appropriate product.
- e) The conversion layer shall be removed with an appropriate product.

1.2. Tests methods and requirements

1.2.1. Optical Emission Spectroscopy (OES)

TEST METHOD

This test is based on the EN 14726:2019 standard.

The test shall be performed on three different samples.

The sample for analysis is prepared mechanically and its thickness shall must be at least 1 mm.

REQUIREMENTS:

For **Aluminium QUALICOAT 3.0 grade**, the weights (%) of alloying elements for 6060 and 6063 alloys are as follows (acc. EN 573-3):

- Alloy 6060 composition:

| Si | Fe | Cu | Mn | Mg | Cr | Zn | Ti |
|-----------|-----------|--------|--------|-----------|--------|--------|--------|
| 0.30-0.60 | 0.10-0.30 | ≤ 0.10 | ≤ 0.10 | 0.35-0.60 | ≤ 0.05 | ≤ 0.15 | ≤ 0.10 |

- Alloy 6063 composition:

| Si | Fe | Cu | Mn | Mg | Cr | Zn | Ti |
|-----------|-------|--------|--------|-----------|--------|--------|--------|
| 0.20-0.60 | ≤0.35 | ≤ 0.10 | ≤ 0.10 | 0.45-0.90 | ≤ 0.10 | ≤ 0.10 | ≤ 0.10 |

Approved: 19.11.2021 Owner: QCT / Secretary General

Valid from: 01.01.2022 File: SPEC 2022-APPENDIX A-13 QUALICOAT 3.0-V02



Final assessment of the OES test:

| RATIO | VALUE | ASSESSMENT |
|------------------------------|-------------------|--------------|
| Fe/Si | <0.55 | Satisfactory |
| Mg/Si | 0.80 - 1.30 | Satisfactory |
| Weight of alloying elements* | Within the limits | Satisfactory |

^(*) The QCT recommendation for Cu weight (%) is a maximum of 0.03. Nevertheless, it will be possible to use EN AW 6060 and EN AW 6063 alloys with a copper content higher than 0.03, provided that the copper content is balanced.

1.2.2. Anodic Cyclic Polarization (ACP)

TEST METHOD

This is based on the ASTM G102 - 89(2015) e1 and ASTM G69 standards.

The test shall be performed on three different samples.

The surface for the test will be 1 cm². To achieve this surface, portholes or electrochemical masks can be used.

Once the sample is prepared, it shall be submerged in the cell solution for a period of 0.5–1 hour to achieve electrochemical stabilization.

REQUIREMENTS:

For alloys 6060 and 6063 with **Aluminium QUALICOAT 3.0 grade**, the requirements and parameters of the ACP test are indicated in the following table:

| Anodic Cyclic Polarization (ACP) - Recommended parameters |
|--|
| Surface to be tested: 1 cm ² |
| Potential scan limits: - 0.1v (start) / 0.1v (stop) |
| Counter electrode material: Platinum (Pt) Counter electrode area: 3 cm (approximately) Distance from test area: 1–4 mm |
| Concentration of the cell solution NaCl = 3,5% |
| Concentration of the reference electrode solution KCl = 3,0 M |
| Stabilization time: 0,5–1 hour |
| Test temperature: 23 ± 2 °C |
| Electrical insulation: the equipment shall be inside into a Faraday box connected to ground |
| Scan rate: 10 mV/min |
| Parameter to be determined: Corrosion Potential (Ecorr) |

Final assessment of the ACP test:

For aluminium alloys 6060 and 6063 (Aluminium QUALICOAT 3.0 grade), the corrosion potential values of extruded profiles are shown in the following table:

| PARAMETER | VALUE (V) | ASSESSMENT | | |
|-----------|---------------------|--------------|--|--|
| E | AW 6060: ≥ -0.744 V | SATISFACTORY | | |
| Ecorr | AW 6063: ≥ -0.774 V | SATISFACTORY | | |

Approved: 19.11.2021 Owner: QCT / Secretary General

Valid from: 01.01.2022 File: SPEC 2022-APPENDIX A-13 QUALICOAT 3.0-V02



1.2.3. Metallographic study for Aluminium QUALICOAT 3.0 grade

TEST METHOD

This is based on the ASTM-E112-2010 (only to determine the grain size).

The test shall be performed on three different samples.

The metallographic study shall be carried out in two phases: initially on a polished surface of the profile, and then on an etching surface with acid solutions.

Metallographic sample preparation

Polishing can be achieved by using different methods/procedures. The choice of procedure depends on each laboratory. A typical example of the process would be as follows (each laboratory may use the one it deems most appropriate):

- 1. Sample preparation by cutting.
- 2. Dipping the sample in both hot and cold mounting resin (acrylic resins, diallylphthalate resin, etc.)
- 3. Grinding with sandpaper abrasive sheets (silicon carbide P-180, 240, 360, 400, 600, 800, 1000, and 1200 grit.
- 4. Polishing: using aluminium oxide powder 1μm-0,3 μm, diamond polishing paste (0.25 μm), etc.
- 5. Remove the alumina from the surface using ammonia solution.
- 6. Clean the aluminium surface with ethyl alcohol.
- 7. Chemical attack using hydrofluoric acid 0.5% in weight. (Only for Part 2).

PART 1. Metallographic study of extruded surface of the samples

The surface of the extruded aluminium profile will be analysed. The extruded surface will have no defects or external inclusions.

Part 1.1 Without polishing process

| TEST: Metallography study | | | | | |
|---|-------------------|----------------------|--|--|--|
| STANDARD/PROCEDURE: QUALICOAT Specifications (Appendix A13) | | | | | |
| OPERATOR: | | | | | |
| CODIFICATION | DEFECT ON SURFACE | RESULT | | | |
| CODIFICATION | | NUMERICAL VALUE (**) | | | |
| | Die lines | | | | |
| | Strikes | | | | |
| | Tearing | | | | |
| XXXX-yy-zz | Dark bands | | | | |
| | Blistering | | | | |
| | Pick-up | | | | |
| TOTAL | | | | | |
| FINAL ASSESSMENT A | | | | | |

(*): FINAL ASSESSMENT:

TOTAL **6–10**: UNSATISFACTORY TOTAL **≥ 11**: SATISFACTORY

(**) NUMERICAL VALUE:

1= PRESENT AND CRITICAL

2= PRESENT BUT NOT CRITICAL

3= NOT PRESENT



Part 1.2 With polishing process

| TEST: Metallography study | | | | | |
|---|-------------------------|---------------------|--|--|--|
| STANDARD/PROCEDURE: QUALICOAT Specifications (Appendix A13) | | | | | |
| OPERATOR: | OPERATOR: | | | | |
| CODIFICATION | DEFECT ON SURFACE | RESULT | | | |
| CODIFICATION | | NUMERICAL VALUE (** | | | |
| | Inclusions | | | | |
| VVVV VV 77 | Overpressure extrusion | | | | |
| xxxx-yy-zz | Slag | | | | |
| | Oxides | | | | |
| TOTAL | | | | | |
| FINAL ASSESSMENT B | *) - (limit value: ≥ 8) | | | | |

(*): FINAL ASSESSMENT:

TOTAL **4-7**: UNSATISFACTORY TOTAL ≥ **8**: SATISFACTORY

(**) NUMERICAL VALUE: 1= PRESENT AND CRITICAL 2= PRESENT BUT NOT CRITICAL

3= NOT PRESENT

PART 2. Metallographic study on polishing samples with chemical etching

| TEST: Metallography study | | | | | | |
|---|------------------------------------|----------------------|--|--|--|--|
| STANDARD/PROCEDURE: QUALICOAT Specifications (Appendix A13) | | | | | | |
| OPERATOR: | OPERATOR: | | | | | |
| CODIFICATION | DEFECT ON SURFACE | RESULT | | | | |
| CODIFICATION | | NUMERICAL VALUE (**) | | | | |
| | Secondary recrystallization | | | | | |
| | Determination of grade (Grain size | | | | | |
| xxxx-yy-zz | ≥5) | | | | | |
| | Precipitates compounds | | | | | |
| | Inclusion present in the grain | | | | | |
| | Inclusion present in the grain | | | | | |
| | boundary | | | | | |
| TOTAL | | | | | | |
| FINAL ASSESSMENT C (* | | | | | | |

(*): FINAL ASSESSMENT:

TOTAL **5–10**: UNSATISFACTORY TOTAL **≥ 11**: SATISFACTORY

(**) NUMERICAL VALUE: 1= PRESENT AND CRITICAL 2= PRESENT BUT NOT CRITICAL 3= NOT PRESENT

Approved: 19.11.2021 Owner: QCT / Secretary General


Valid from: 01.01.2022 File: SPEC 2022-APPENDIX A-13 QUALICOAT 3.0-V02





REFERENCE PHOTOGRAPHS FOR EVALUATING THE METALLOGRAPHIC TEST RESULTS

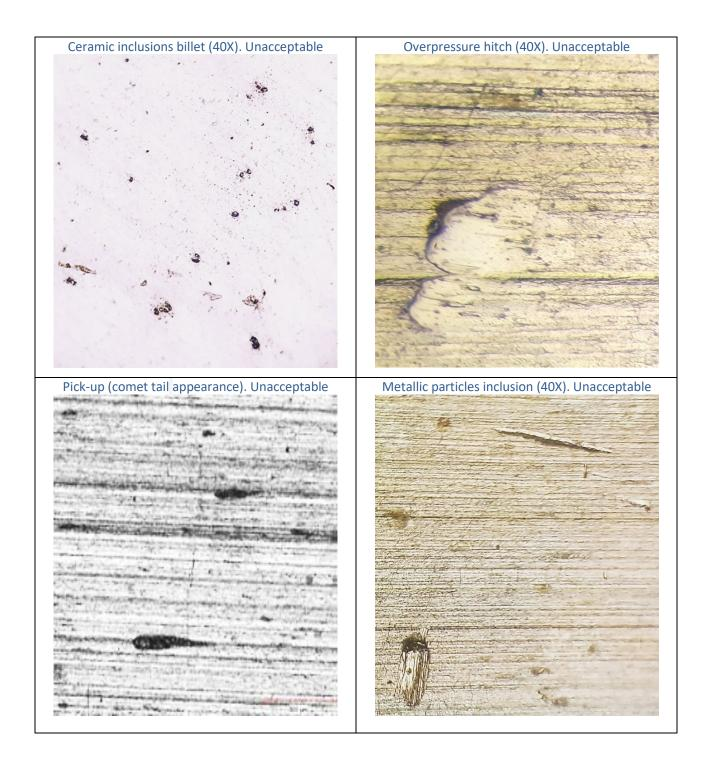
Metallographic study of aluminium extruded surface without chemical etching (Part 1)



Approved: 19.11.2021 Owner: QCT / Secretary General

Valid from: 01.01.2022 File: SPEC 2022-APPENDIX A-13 QUALICOAT 3.0-V02



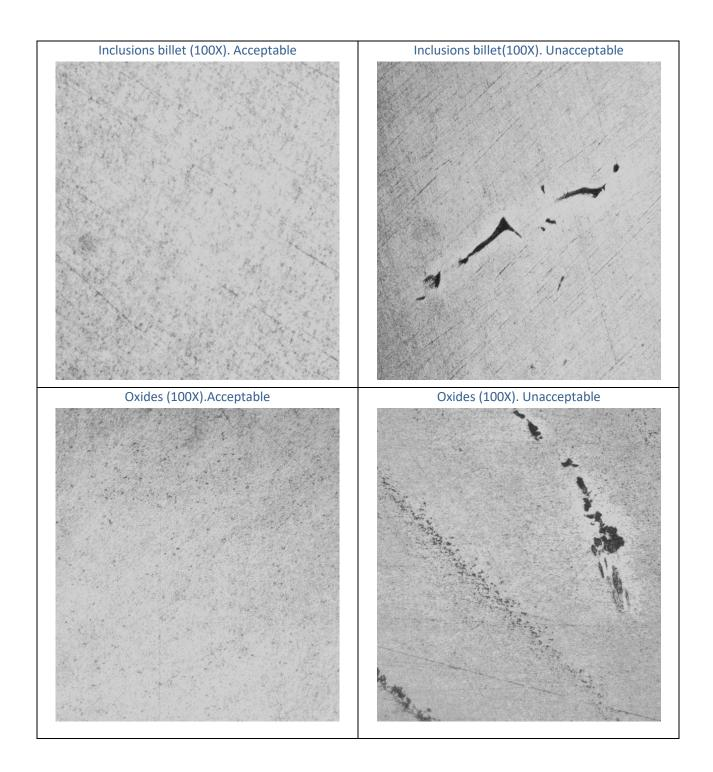


Approved: 19.11.2021 Valid from: 01.01.2022

Version: 01

Owner: QCT / Secretary General
File: SPEC 2022-APPENDIX A-13 QUALICOAT 3.0-V02





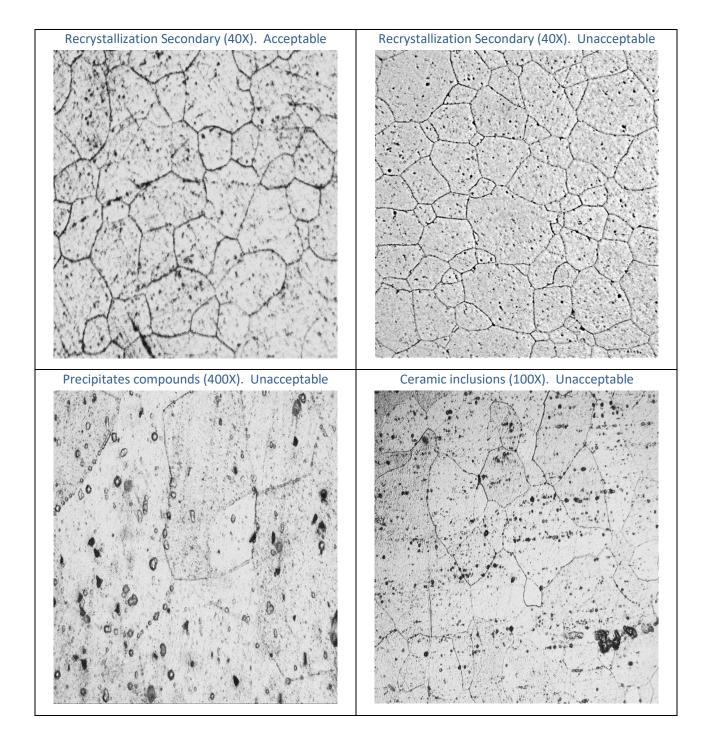
Approved: 19.11.2021

Owner: QCT / Secretary General File: SPEC 2022-APPENDIX A-13 QUALICOAT 3.0-V02 Valid from: 01.01.2022





Metallographic study of aluminium surface polishing with chemical etching (part 2)



Approved: 19.11.2021

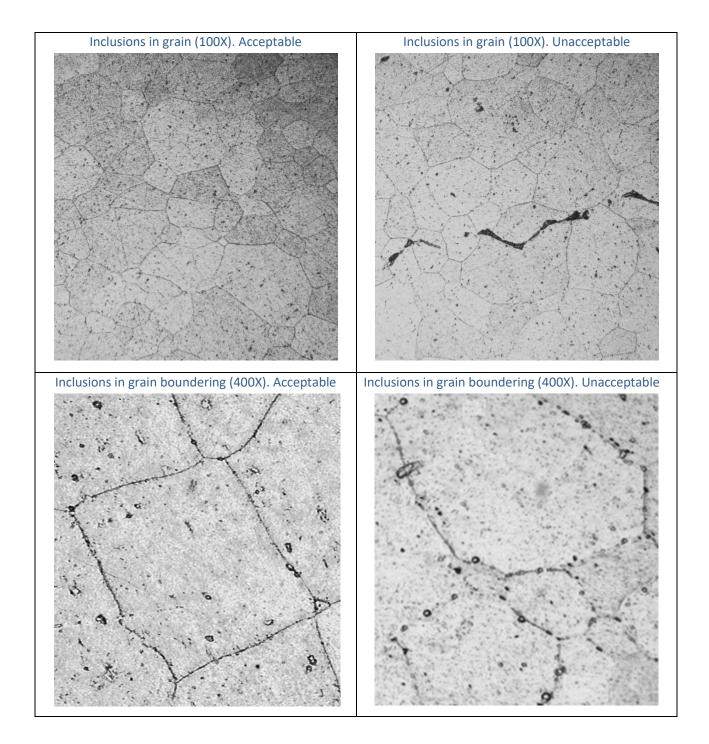
Valid from: 01.01.2022

Version: 01

Owner: QCT / Secretary General

File: SPEC 2022-APPENDIX A-13 QUALICOAT 3.0-V02





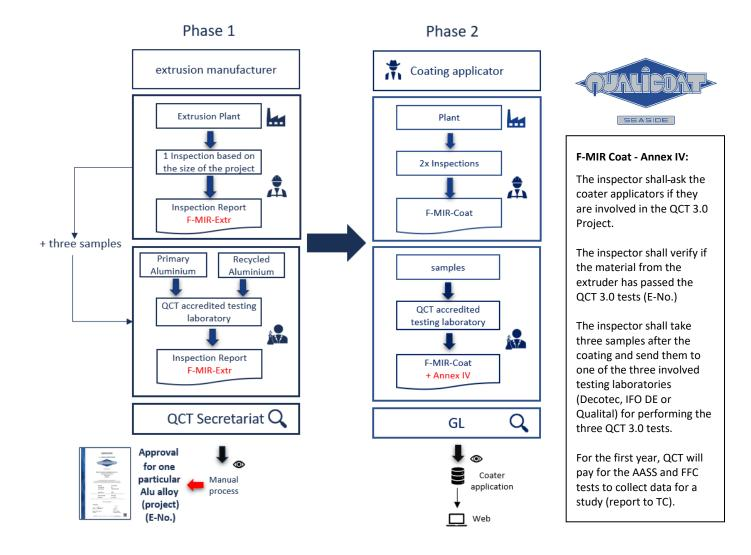
Approved: 19.11.2021 Valid from: 01.01.2022

Version: 01

Owner: QCT / Secretary General File: SPEC 2022-APPENDIX A-13 QUALICOAT 3.0-V02



2. Project-based Implementation



Approved: 19.11.2021 Owner: QCT / Secretary General

Valid from: 01.01.2022 File: SPEC 2022-APPENDIX A-13 QUALICOAT 3.0-V02